# Into the Great Bear Rainforest Exploratory Photo Adventure 2020

Natural Art Images The Photography of Brad Hill he Into the Great Bear Rainforest Exploratory Photo Adventure 2020 offers 7 days of exploring and photographing one of the last great wildernesses on earth – the incomparable Great Bear Rainforest. This trip is about both exploration AND about photography – and having a great time! We'll travel by sailboat, Zodiac<sup>®</sup>, and by foot into the heart of the Great Bear, always keeping an eye out for great photo ops of our "targeted" species, including Grizzly Bears, Black Bears, the rare white Spirit Bear, coastal Gray Wolves, Humpback Whales, landscapes, and more. And, we'll do it all from our very comfortable and spacious mobile base camp – the 71-foot sailboat, the Ocean Light II.

# The Region – And Our Expedition At a Glance

The portion of the British Columbia mainland coast that stretches from Rivers Inlet in the south to the Skeena River in the north is often referred to as "The Great Bear Rainforest". At over 64,000 square kilometers (25,000 sq. mi.) it is the largest tract of temperate coastal rainforest left on planet Earth. Here the coastal mountains meet the Pacific Ocean – the area is cut by hundreds of steep-sided inlets/fjords and there are countless islands. The more inland portions of the Great Bear Rainforest (AKA the "*Inner Great Bear*") are characterized by thick forests cut by steep-sided inlets – here forest literally meets salt water!

A Special Great Bear Moment! The Great Bear Rainforest is home of the iconic white-coated Black Bear known as the Spirit Bear. On this trip we'll be heading into the heart of Spirit Bear territory!

Nikon Z7 with Nikkor 70-200mm f2.8E @ 200mm. 1/400s @ f3.2; ISO 640. © Brad Hill - www.naturalart.ca



Another characteristic feature is the presence of wide, fertile estuaries where inland rivers and streams drain into the inlets and fjords. These estuaries are wildlife viewing and wildlife photography hotspots!

The portions of the Great Bear Rainforest more directly facing the Pacific Ocean (AKA the "*Outer Great Bear*") are more wind- and "sea-swept" and include many islands and islets with more stunted tree growth and are generally more open than the forest of the Inner Great Bear. Many portions of the shoreline even have long, sandy beaches!

Both faces of the Great Bear – the Inner and Outer – are true wilderness and stunningly beautiful! They are rarely visited by humans. And both faces share many fascinating wildlife species, including Grizzly Bears, Black (and Spirit) Bears, coastal Gray Wolves, Wolverines, American Martens, Bald Eagles, Humpback Whales, Killer Whales, and Harbour Seals. The Outer Great Bear adds even more species to this strong list – here Steller Sea Lions, Sea Otters, additional whale species (such as Fin Whales), and many species of waterfowl and seabirds are more commonly seen, adding even more faunal diversity to our adventure!

About The Spirit Bear. The almost mythical Spirit Bear is a rare, whitephased form of the American Black Bear. The subspecies of Black Bear found within the Great Bear Rainforest is *Ursus americanus kermodei* – the Kermode Bear. All the Black Bears in the Great Bear Rainforest (of any coat colour) are Kermode Bears. But not all Kermodes are white – only the rare Spirit Bear possesses the white coat.

Spirit Bears are not albinos. The white coat colour is caused by a recessive gene and only those bears with two copies of the gene (one inherited from the mother and one inherited from the father) have white coats. Bears that

Natural Art Images

possess one copy of the recessive white coat gene and one copy of the gene for a "normal" coat have typical black coats and are carriers of the trait. The white coat colour of Spirit Bears can theoretically be found in Black Bears anywhere, but they are exceptionally rare in all parts of the Black Bears' range. The one exception is on a small portion of the British Columbia coast where, for reasons that are only poorly understood, between 10 and 20 percent of the bears are white!

A Tour of Exploration! The Into the Great Bear Rainforest Exploratory Photo Tour 2020 is a true tour of photographic exploration. We'll explore the inlets, bays and old-growth forest of the spectacular mid-coast of British Columbia. We'll walk trails and beaches, explore creeks, and search for the unique mix of subject matter that only the Great Bear Rainforest can provide! The photographic opportunities on this tour are always absolutely amazing. Due to potentially extreme weather conditions and rough terrain, and to increase our chances of seeing a Spirit Bear, we may utilize native-built viewing platforms in certain situations.

This is a multi-faceted trip, focusing not only on the bears, but on *all* the inhabitants of the Great Bear Rainforest – and the entire ecosystem in which they thrive. While the bears are an integral part of this trip, we will be approaching this trip *with an attitude of finding and capturing any form of natural beauty and natural art we can find*. This may include many species of terrestrial and marine wildlife and birds, intertidal scenes, landscapes, seascapes, and more! *If your sole goal is to photograph bears (to the exclusion of other subject matter you will be presented with), this may not be the trip for you.* 

About the Photography "Style" On This Photo Tour. On this trip – as on our other photo tours – this is a "*photography in true wilderness*" experience. This means we will spend the bulk of our time in isolated and remote wilderness and away from other humans (and other photographers). We'll have to "track down" our subject matter without the help of other outfitters, spotters or real-time online apps listing recent sightings (i.e., there is no "network of sightings" for us to plug into!). Additionally we'll have no "set-up" situations where we can set up in a specific location Seeking Natural Art! While finding and working with several species of "charismatic megafauna" is a big part of our experience, we'll be approaching this trip with an attitude of *finding and capturing any form of natural beauty* and natural art we can find.



Going Down! A Humpback Whale shows its tail flukes as it dives to feed in a narrow channel in the Great Bear Rainforest. Over the past few decades Humpback Whale numbers have soared in the Great Bear!



#### Nikon D5 with Nikkor 180-400mm f4E @ 560mm. 1/1600s @ f5.6; ISO 1400.

ahead of time and with the knowledge that a certain species will predictably appear and pose for us! The advantage of our "photography in true wilderness" approach is that it produces a far more unique and personalized experience and it can often lead to more original and compelling photos. A possible downside is that it means we don't know the specifics of the shooting conditions ahead of time and thus may put more onus on the photographer to make snap technical and creative decisions in a field setting. This means it may challenge - and encourage you to expand your photographic skills more than other photo tours do!

Our Wildife Subject Matter: While this is a photography-in-true-wilderness trip, we are definitely headed into a target-rich environment! Here's a quick run down of both our "most likely" wildlife subjects and our "less *likely but possible*" wildlife subjects:

*A. Most Likely Subjects* (50% or greater probability of encounter):

• Humpback Whales

• Harlequin Ducks

American Mink

• Grizzly Bears

• Herring Gulls

- Black Bears
- Harbour Seals
- Bald Eagles
- Surf Scoters
- River Otters
- Asst'd songbirds • Asst'd seabirds

*B. Less Likely But Possible Subjects* (<50% probability of encounter):

• Coastal Gray Wolves

• Fin Whales

- Killer Whales
- Minke Whales
- Elephant Seals • Wolverine
- Pacific White-sided Dolphins

- Spirit Bears
- Steller Sea Lions
- Dall's Porpoises
- Common Loons
- Great Blue Herons
- Asst'd shorebirds
- Sea Otters
  - American Marten
  - Marbled Murrelets

Natural Art Images

*2020 Trip Start and End Points:* The photo tour begins in Prince Rupert, BC. It ends in Terrace, BC.

**2020** *Date:* September 22-30, 2020, including arrival and departure days. Aboard the *Ocean Light II* from September 23-30, 2020.

**2020** *Price:* \$7,199 CAD plus 5% GST.

# What's Included?

- All meals and accommodation in Prince Rupert, BC beginning on the evening of Day 1 (see Itinerary)
- All food and accommodation while aboard the Ocean Light II
- A highly-experienced bear guide and professional photography guide
- A great cook and crew
- Use of Zodiac<sup>®</sup> and all associated safety gear (life jackets, etc.)



### What's Not Included?

- Transportation between your home and Prince Rupert, BC at the beginning of the trip and from Terrace, BC to your home at the end of the trip
- Personal belongings and equipment
- Any meals and accommodation in Prince Rupert prior to Day 1
- Any extra personal expenses incurred because of weather, logistical delays, or missed flights
- Any gratuities for the crew of the Ocean Light II

### What To Expect?

- Cool weather (daytime highs of about 12-17<sup>°</sup>C or 54-63°F); rain showers, with the possibility of heavy rain
- Mostly calm seas, but with some short-duration bouts of rolling water
- Hearty, healthy and delicious food


- Always warm, always dry floating basecamp!
- A truly unique and once-in-a-lifetime experience!

#### Photo Tour Leader: Brad Hill

**Accommodation:** While in Prince Rupert we will be staying at the Eagle Bluff Bed & Breakfast. While we have attempted to ensure single rooms for all participants, you may have to share a room in Prince Rupert (depending on the make-up of the group, including the number of couples attending, gender mix of the participants, etc.)

While in the Great Bear Rainforest we will be staying on the *Ocean Light II* sailboat, a 71-foot ketch. Please be aware that it is likely you will be asked to share a berth on the *Ocean Light II*. As in Prince Rupert, this will be dependent on the make-up of the group.

Shake it Up! Adult male Grizzly pausing in his pursuit of prey for a quick shake. Nikon D4 with 400mm f2.8 VR. 1/400s @ f6.3. ISO 560. © Brad Hill – www.naturalart.ca



Fueling the Great Bear. The annual late summer and autumn spawning runs of 5 species of salmon provides the energy and nutrients that drives the entire ecosystem we know as the Great Bear Rainforest.

Nikon D600 with 24-70mm f2.8 @ 35mm. 1.0s @ f16. ISO 200 © Brad Hill – www.naturalart.ca

# Fitness Requirements of Participants

This photo tour requires an above average level of physical fitness and both good mobility and balance. In all likelihood we will be hiking while on this trip and this hiking may include sections in creeks with slippery, rocky bottoms. We will be shooting images from the deck of the sailboat, from within a Zodiac, and on shore. To participate in this trip you should be able to perform the following tasks:

- Be able to hike up to 4 km (up to about 3 miles) on uneven, slanted and potentially slippery terrain and/or over some obstacles that could be up to a meter or slightly more high (e.g., large fallen logs)
  all while carrying your own camera gear. In most years our best Spirit Bear photography ops come from selected locations on islands. Access to these locations is by walking only.
- *Be able to easily move between the sailboat and the Zodiac*<sup>®</sup>. This involves climbing up or down a 5' vertical ladder.
- Shoot your camera from within a Zodiac<sup>®</sup>. This involves multiple tasks, including shooting your camera while sitting on the pontoon of the Zodiac<sup>®</sup> or, at times, while sitting on the floor of the Zodiac<sup>®</sup>. In some cases you may find that the most convenient way to shoot will be while kneeling (on your knees) on the bottom of the Zodiac<sup>®</sup>. This is the reason knee pads are included as optional items on the gear list. Note that neither tripods not monopods can be used within the Zodiac<sup>®</sup>. The obvious consequence is that you must be able to *hand-hold the camera/lens system* that you will be bringing and using while in the Zodiac<sup>®</sup> on this photo tour.

On some occasions it WILL be possible to stand in the Zodiac<sup>®</sup> when shooting, but you will be shooting while sitting or kneeling far more frequently. A degree of flexibility and/or suppleness can make your time in the Zodiac<sup>®</sup> far more productive and enjoyable!

Natural Art Images

# Sample Itinerary

The itinerary of the *Into the Great Bear Rainforest Exploratory Photo Adventure* is designed for flexibility. This allows us to react to the everchanging distribution and abundance of wildlife and fluctuating weather conditions. Here's *one example* of how our time together may look!

Note that we have several route options available to us and the actual route we'll follow will be determined by weather conditions, any recent information on wildlife distribution and abundance, and a desire to minimize travel time (and maximize time in the field). The *intended* route we have chosen provides us with opportunities to explore both faces of the Great Bear – *the Inner* and the *Outer Great Bear*. Please keep in mind this is only *a sample itinerary* and how we actually spend our days may differ.

# Day 1 – September 22, 2020


Arrive in Prince Rupert. Make your way to the Eagle Bluff Bed & Breakfast to check in and stow your gear. You may check-in any time during the day. If you arrive early in the day feel free to sightsee or check the town out. Plan on assembling at the Eagle Bluff at 6 PM for an informal "meet & greet". Shortly following this we will head out for dinner together.

### Day 2 – September 23, 2020

Early breakfast, followed by transport to the *Ocean Light II* by water taxi. Once we board the sailboat we'll meet the crew and guides of the *Ocean Light II*, allocate cabins, have a brief orientation, and then we'll begin our journey into the Great Bear Rainforest. Our intended route will immediately take us into the "*Inner Great Bear*" where photographic opportunities can abound! The narrow channels we'll travel through are home to Humpback and Killer Whales, Elephant Seals and countless seabirds. End of day should see us stopping in a secluded anchorage where we'll be able to watch for wildlife from the deck of the *Ocean Light II*.

# Days 3 through 8 – September 24-29, 2020

Expect each day to be full and very different from the previous one!



Natural Art Images



We'll mix marine mammal viewing from the *Ocean Light II* and from the Zodiac<sup>®</sup> with visiting coastal streams and estuaries in search of carnivores that will visiting them to feed on salmon. While we'll opportunistically work with any subject matter we find, we will place emphasis on finding Grizzly and Black Bears (including Spirit Bears), Humpback and Killer Whales, Steller Sea Lions, and Bald Eagles. The subject matter we may "opportunistically" work with (as we encounter them) could include Harbour Seals, Fin Whales, Dall's Porpoises, coastal Gray Wolves, Great Blue Herons, Sea Otters and more. Plus, of course, great sea- and landscapes!

During these days we will spend time shooting from the *Ocean Light II*, the Zodiac<sup>®</sup>, and land-based locations we will be hiking to. And *we'll* 

*be constantly adjusting our schedule* – and possibly our route – based on weather conditions, tides, and the ever-changing distribution of our "prey". Remember – *whales have tails, bears have feet, and eagles have wings – and they can all MOVE!* ;-)

#### *Day* 10 – *September* 30, 2020

Breakfast on the *Ocean Light II* near Kitimat, BC. Shortly thereafter our time together in the fabulous Great Bear Rainforest will draw to an end, but you'll be left with many fabulous memories and photographs!

Natural Art Images

# **Our Ethical Stance – Wildlife FIRST!**

Wildlife conservation is the primary reason for our involvement in wildlife photography. As such, we place the welfare and value of our subjects above the value of any photograph of them. This philosophy is embodied in our Wildlife FIRST rules of conduct that guide our actions during all our photo tours. These four simple ethical rules state that:

- 1. We engage in *PASSIVE* wildlife photography only. This means we strive to capture images of wildlife behaving as naturally as possible and without the use of "set-ups", contrivances, or any actions that could guide the subjects toward desirable settings and/or backdrops or elicit specific "poses".
- 2. We do nothing intentional to alter or influence the behaviour of our subject(s) for the purposes of photography. This means we do not engage in any form of luring or baiting (or any other form of food supplementation). Additionally, we will not use any form of sound to alter the behaviour of the subject for the purpose of photography (including using predator and/or prey calls, vocal clicking, or making any other sound to encourage the subject to look at us).
- 3. While respecting any legal guidelines on minimum approach distances, we always allow the wildlife subject regardless of the species to determine the distance it is *comfortable with* between itself and us. This principle not only serves to reduce the stress on the subject, but it also allows photographers to capture the subject behaving in a more natural, and often more interesting, fashion.
- 4. We strive to always consider both the individual and collective effects our photographic activities can have on our subjects. This includes being aware of the total time spent with the subjects. This means we will often break contact and withdraw from the subject, especially if there is any indication that our presence is impacting on the subject's behavioural routine (including activities such as feeding, resting and/or sleeping, caring for its offspring, etc.). This consideration is always important and may become even MORE important if multiple photographers or

American Dipper. Dippers are constant companions on salmon streams in the Great Bear Rainforest. © Brad Hill – www.naturalart.ca



groups of photographers are working with the same subject.

Those participating in our photo tours are expected to conform to these rules of photographer conduct.

All images in this brochure and the Natural Art Images website (<u>www.</u> <u>naturalart.ca</u>) were captured following these *Wildlife FIRST* rules of photographer conduct.

For more information about this amazing trip contact Brad Hill at:

seminars@naturalart.ca

Chillin' in the Great Bear. These adult Bald Eagles seem to be enjoying a little down-time on a rainy day in a coastal estuary! Nikon D4s with 400mm f2.8 VR. 1/400s @ f5.6. ISO 3200. © Brad Hill – www.naturalart.ca -

Eagles in the Mist. There is no better place to capture images of eagles and other wildlife with stunning backdrops than the Great Bear Rainforest. Nikon D4 with 70-200mm f4 VR @ 150mm. 1/160s @ f8. ISO 720. © Brad Hill – www.naturalart.ca

Watery Pathway Through the Rainforest. Opportunities abound for landscape photography in Great Bear Rainforest. Nikon D800e with 24-120mm f4 VR @ 35mm. 0.4s @ f11. ISO 100. © Brad Hill – www.naturalart.ca

5

-

Nikon D3 with Nikkor 600mm f4 VR. 1/160s @ f6.3. ISO 2000 © Brad Hill – www.naturalart.ca Up and Over the Falls! One of our main goals of our Exploratory Photo Adventures in the Great Bear Rainforest is to find Spirit Bears in new locations and settings...with the goal of producing unique images and memories. In 2019 we were successful and found Spirit Bears in two new locations!

Nikon Z7 with Nikkor 70-200mm f2.8E @ 200mm. 1/400s @ f2.8; ISO 360.

a halles

© Brad Hill – www.naturalart.ca

Channels of the Great Bear. Our photo tour begins in the glacier-carved channels, inlets, bays, and estuaries of the central BC coast. Here towering mountains fall steeply to the Pacific Ocean, with forest often meeting the water line! Humpbacks, Killer Whales, Harbour Seals and the occasional Steller Sea Lion are found in these waters. Brown and Black Bears, coastal Gray Wolves, and many other species reside in the thick forests.




The "Outer" Great Bear – Big Beaches, Big Skies. The open spaces of the outer coast (and "Outer" Great Bear) is in almost stark contrast to the "tighter" and darker "Inner" Great Bear Rainforest. By including both faces of the Great Bear we increase the diversity of wildlife we can encounter and the types of landscapes and seascapes to see and photograph.



Canon 1Dx with 100-400mm f4.5-5.6L IS II @ 182mm. 1/400s @ f6.3. ISO 6400

© Terri Shaddick – www.wildelements.ca

411



Into the World of the Wolf! Although secretive and only rarely seen, the coastal Gray Wolves found in the Great Bear Rainforest have a major ecological impact on the ecosystem. This wolf was photographed during the 2019 "Into the Great Bear Rainforest" Exploratory Photo Adventure

Nikon D5 with Nikkor 180-400mm f4E @ 560mm 1/800s @ f5.6; ISO 2500.

© Brad Hill - www.naturalart.ca